

# RIPS® P500 ROTARY SENSOR

## High-resolution angle feedback for industrial and scientific applications

- Non-contacting inductive technology to eliminate wear
- Angle set to customer's requirement
- Compact, durable and reliable
- High accuracy and stability
- Sealing to IP65/IP67 as required

As a leading designer and manufacturer of linear, rotary, tilt and intrinsically safe position sensors, Positek® has the expertise to supply a sensor to suit a wide variety of applications.

Our P500 RIPS<sup>®</sup> (Rotary Inductive Position Sensor) is an affordable, durable, high-accuracy rotary sensor designed for industrial and scientific feedback applications.

The P500, like all Positek<sup>®</sup> sensors, is supplied with the output calibrated to the angle required by the customer, between 20 and 160 degrees and with full EMC protection built in. The sensor provides a linear output proportional with angle of rotation. There is a machined registration mark to identify the calibrated mid point.

It is particularly suitable for OEMs seeking good sensor performance for arduous applications such as industrial machinery where cost is important.

Overall performance, repeatability and stability are outstanding over a wide temperature range. The P500 has long service life and environmental resistance with a rugged stainless steel body and shaft, the flange and servo mounts are anodised aluminium. The flange or servo mounting options make the sensor easy to install, it also offers a range of mechanical and electrical options. Environmental sealing is to IP65 or IP67 depending on selected cable or connector options.



### **SPECIFICATION**

**DIMENSIONS** 

Body diameter 35 mm

Body Length (to seal face) 44 mm standard, 50 mm buffered

Shaft 15mm Ø 6mm For full mechanical details see drawing P500-11

Independent linearity  $< \pm 0.25\%$  FSO up to 100° travel @ 20°C

Temperature coefficients  $< \pm 0.01\%$ /°C Gain &  $< \pm 0.01\%$ FS/°C Offset Frequency response > 10 kHz (-3dB)

> 300 Hz (-3dB) 2 wire 4 to 20 mA

Resolution Infinite
Noise < 0.02% FSO
Torque <20 mNm Static

I orque <20 mNm Static
Environmental Temperature Limits
Operating -40 to +125°C standard

-20 to +85°C buffered Storage -40 to +125°C

Sealing IP65/IP67 depending on connector /

cable option

EMC Performance EN 61000-6-2, EN 61000-6-3

 Vibration
 IEC 68-2-6:
 10g

 Shock
 IEC 68-2-29:
 40 g

 MTBF
 350,000 hrs 40°C Gf

Drawing List

P500-11 Sensor Outline Drawings, in AutoCAD® dwg or dxf format, available on request.

Do you need a position sensor made to order to suit a particular installation requirement or specification? We'll be happy to modify any of our designs to suit your needs - please contact us with your requirements.





## RIPS® P500 ROTARY SENSOR

## High-resolution angle feedback for industrial and scientific applications

# How Positek's PIPS® technology eliminates wear for longer life

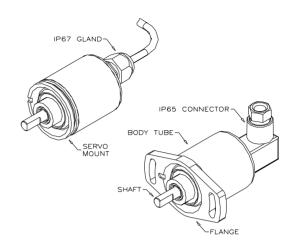
Positek's PIPS® technology (Positek Inductive Position Sensor) is a major advance in displacement sensor design. PIPS®-based displacement transducers have the simplicity of a potentiometer with the life of an LVDT/RVDT.

PIPS® technology combines the best in fundamental inductive principles with advanced micro-electronic integrated circuit technology. A PIPS® sensor, based on simple inductive coils using Positek's ASIC control technology, directly measures absolute position giving a DC analogue output signal. Because there is no contact between moving electrical components, reliability is high and wear is eliminated for an exceptionally long life.

PIPS<sup>®</sup> overcomes the drawbacks of LVDT technology – bulky coils, poor length-to-stroke ratio and the need for special magnetic materials. It requires no separate signal conditioning.

Our LIPS® range are linear sensors, while RIPS® are rotary units and TIPS® are for detecting tilt position. Ask us for a full technical explanation of PIPS® technology.

We also offer a range of ATEX-qualified intrinsicallysafe sensors.



### TABLE OF OPTIONS

MEASUREMENT RANGE: Factory-set to any angle from  $\pm 10^{\circ}$  to  $\pm 80^{\circ}$  in increments of 1 degree.

Full 360° Mechanical rotation.

### **ELECTRICAL INTERFACE OPTIONS**

OUTPUT SIGNAL	SUPPLY INPUT	OUTPUT LOAD
Standard: 0.5-4.5V dc ratiometric	+5V dc nom. ± 0.5V.	5kΩ min.
Buffered:		
0.5-4.5V dc	+24V dc nom. + 9-28V.	$5$ k $\Omega$ min.
±5V dc	±15V dc nom. ± 9-28V.	5kΩ min.
0.5-9.5V dc	+24V dc nom. + 13-28V.	5kΩ min.
±10V dc	±15 V dc nom. ± 13.5-28V.	5kΩ min.
Supply Current	10mA typical, 20mA maximum.	
4-20mA (2 wire)	+24 V dc nom. + 18-28V.	$300\Omega$ @ 24V.
(3 wire sink)	+24 V dc nom. + 13-28V.	950Ω @ 24V.
(3 wire source)	+24 V dc nom. + 13-28V.	$300\Omega$ max.

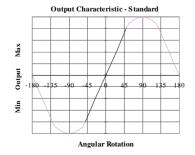
Option for output 'zero' and 'span' adjustment available.

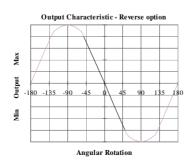
### CONNECTOR/CABLE OPTIONS

Connector - Hirschmann GD series IP65
Cable with M12 gland or short gland IP67
Cable length >50cm - please specify length in cm

#### MOUNTING OPTIONS

Flange 2 off 4.5 mm x 30 degree wide slots, 48 mm PCD.
Servo 2 mm wide groove, internal diameter 31.8 mm.





For further information please contact:
www.positek.com sales@positek.com
Tel: +44(0)1242 820027 fax: +44(0)1242 820615
Positek Ltd, Andoversford Industrial Estate, Cheltenham GL54 4LB U.K.

