

LIPS[®] P106 INTERNALLY MOUNTED CYLINDER SENSOR WITH EXTERNAL ELECTRONICS

High-resolution position feedback for hydraulic and pneumatic cylinders

- Non-contacting inductive technology to eliminate wear
- Travel set to customer's requirement
- Compact and self-contained
- High durability and reliability
- High accuracy and stability
- Sealing to IP65/IP67 as required

As a leading designer and manufacturer of linear, rotary, tilt and intrinsically safe position sensors, Positek[®] has the expertise to supply a sensor to suit a wide variety of applications.

Our P106 LIPS[®] (Linear Inductive Position Sensor) is an affordable, durable, high-accuracy position sensor designed for demanding hydraulic or pneumatic cylinder position feedback applications where service life, environmental resistance and cost are important. It is particularly suitable for OEMs seeking good sensor performance where the internal length or diameter is limited.

Overall performance, repeatability and stability are outstanding over a wide temperature range. The unit is highly compact and space-efficient, being responsive along almost its entire length. Like all Positek[®] sensors it provides a linear output proportional to displacement, each unit is supplied with the output calibrated to the travel required by the customer, from 20 to 600mm and with full EMC protection built in.

The P106 is very rugged, being made of stainless steel with an inert fluoropolymersheathed probe with the option of either an aluminium or stainless steel target tube. The probe and target are easy to install, as is the electronics module which has a range of mounting and electrical options. Sealing to IP65 or IP67 depending on selected cable or connector options.



SPECIFICATION

DIMENSIONS Probe Diameter	Dia: 20mm,		
Probe Length:	measurement length + 62 mm		
Electronics Module Diameter	35 mm		
Electronics Module Length	40 to 45 mm (dependant on options)		
Target Tube Length	measurement length + 30mm		
For full mechanical details see dra			
Independent linearity	< ± 0.25% up to 450mm @ 20°C		
1 3	< ± 0.5% over 450mm @ 20°C		
Temperature coefficients	< ± 0.01%/°C Gain &		
•	< ± 0.01%FS/°C Offset		
Frequency response	> 10 kHz (-3dB)		
	> 300 Hz (-3dB) 2 wire 4 to 20 mA		
Resolution	Infinite		
Noise	< 0.02% FSO		
Environmental Temperature Limits			
Operating	-40 to +125°C standard		
	-20 to +85°C buffered		
Storage	-40 to +125°C		
Sealing	IP65/IP67 depending on connector /		
	cable option		
Hydraulic Pressure	350Bar		
EMC Performance	EN 61000-6-2, EN 61000-6-3		
Vibration	IEC 68-2-6: 10g		
Shock	IEC 68-2-29: 40 g		
MTBF	350,000 hrs 40°C Gf		
Drawing List			
P106-11	Sensor Outline		
P106-13	Typical Target Installation details		
TG24-11	Optional Target Tube Flange details		
Drawings, in AutoCAD [®] dwg or dxf format, available on request.			

Do you need a position sensor made to order to suit a particular installation requirement or specification? We'll be happy to modify any of our designs to suit your needs - please contact us with your requirements.





LIPS[®] P106 INTERNALLY MOUNTED CYLINDER SENSOR WITH EXTERNAL ELECTRONICS

High-resolution position feedback for hydraulic and pneumatic cylinders

How Positek's PIPS[®] technology eliminates wear for longer life

Positek's **PIPS**[®] technology (Positek Inductive Position Sensor) is a major advance in displacement sensor design. PIPS[®]-based displacement transducers have the simplicity of a potentiometer with the life of an LVDT/RVDT.

PIPS[®] technology combines the best in fundamental inductive principles with advanced micro-electronic integrated circuit technology. A PIPS[®] sensor, based on simple inductive coils using Positek's ASIC control technology, directly measures absolute position giving a DC analogue output signal. Because there is no contact between moving electrical components, reliability is high and wear is eliminated for an exceptionally long life.

PIPS[®] overcomes the drawbacks of LVDT technology – bulky coils, poor length-to-stroke ratio and the need for special magnetic materials. It requires no separate signal conditioning.

Our LIPS[®] range are linear sensors, while RIPS[®] are rotary units and TIPS[®] are for detecting tilt position. Ask us for a full technical explanation of PIPS[®] technology.

We also offer a range of ATEX-qualified intrinsicallysafe sensors.

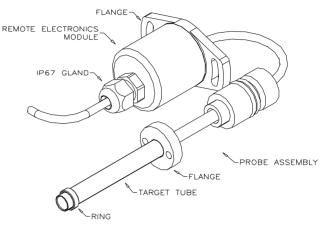


TABLE OF OPTIONS

MEASUREMENT RANGE:

Factory-set to any length from 20 to 600 mm in increments of 1mm.

ELECTRICAL INTERFACE OPTIONS

OUTPUT SIGNAL Standard:	SUPPLY INPUT	OUTPUT LOAD
0.5-4.5V dc ratiometric Buffered:	+5V dc nom. \pm 0.5V.	$5k\Omega$ min.
0.5-4.5V dc	+24V dc nom. + 9-28V.	5kΩ min.
±5V dc	±15V dc nom. ± 9-28V.	5kΩ min.
0.5-9.5V dc	+24V dc nom. + 13-28V.	5kΩ min.
±10V dc	±15 V dc nom. ± 13.5-28V.	5kΩ min.
Supply Current	10mA typical, 20mA maximum.	
4-20mA (2 wire)	+24 V dc nom. + 18-28V.	300Ω @ 24V.
(3 wire sink)	+24 V dc nom. + 13-28V.	950Ω @ 24V.
(3 wire source)	+24 V dc nom. + 13-28V.	300Ω max.
	the second state and the second state of the left	

Option for output 'zero' and 'span' adjustment available.

CONNECTOR/CABLE OPTIONS

Connector - Hirschmann GD series IP65 Cable with M12 gland or short gland IP67 Cable length >50cm – please specify length in cm

ELECTRONICS MODULE MOUNTING OPTIONS

Flange2 off 4.5 mm x 30 degree wide slots, 48 mm PCD.M18 male thread30mm hex AF, Ø30mm seal face.Supplied with O-ring seal.

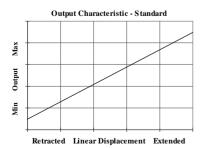
TARGET TUBE OPTIONS

 Stainless Steel (316)
 ID 7.7mm, OD 9.45mm

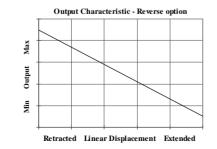
 Aluminium (6063)
 ID 7.1mm, OD 9.53mm

FLANGE OPTIONS

Penny & Giles HLP100, Temposonics (M4 fixing) and Parker Hannifin cylinders versions available.







For further information please contact: www.positek.com sales@positek.com Tel: +44(0)1242 820027 fax: +44(0)1242 820615 Positek Ltd, Andoversford Industrial Estate, Cheltenham GL54 4LB U.K.