

# I IPS® P100 CYLINDER – LINEAR POSITION SENSOR

## High-resolution position feedback for hydraulic and pneumatic cylinders

- Non-contacting inductive technology to eliminate wear
- Travel set to customer's requirement
- Compact and self-contained
- High durability and reliability
- High accuracy and stability
- Sealing to IP65/IP67 as required

As a leading designer and manufacturer of linear, rotary, tilt and intrinsically safe position sensors, Positek® has the expertise to supply a sensor to suit a wide variety of applications.

Our P100 LIPS® (Linear Inductive Position Sensor) is an affordable, durable, high-accuracy sensor designed for demanding hydraulic or pneumatic cylinder position feedback applications where service life, environmental resistance and cost are important. particularly suitable for OEMs seeking good sensor performance for arduous applications such as industrial machinery.

Overall performance, repeatability and stability are outstanding over a wide temperature range. The unit is highly compact and space-efficient, being responsive along almost its entire length. Like all Positek® sensors it provides a linear output proportional to displacement. is supplied with the output calibrated to the travel required by the customer, from 20 to 600mm and with full EMC protection built in.

The sensor is very rugged, being made of stainless steel with an inert fluoropolymersheathed probe with the option of either an aluminium or stainless steel target tube. sensor is easy to install in cylinders and has a wide range of mechanical and electrical options. Environmental sealing is to IP65 or depending on selected cable or connector options.



#### **SPECIFICATION**

DIMENSIONS

Body diameter 35 mm

Body Length (to seal face) 43 mm standard, 48 mm buffered Probe Length (from seal face) measurement length + 58 mm Target Tube Length measurement length + 30mm

For full mechanical details see drawing P100-11

<  $\pm$  0.25% up to 450mm @ 20°C Independent linearity < ± 0.5% over 450mm @ 20°C

Temperature coefficients < ± 0.01%/°C Gain & < ± 0.01%FS/°C Offset Frequency response > 10 kHz (-3dB)

> 300 Hz (-3dB) 2 wire 4 to 20 mA Resolution Infinite

< 0.02% FSO Noise **Environmental Temperature Limits** 

-40 to +125°C standard Operating -20 to +85°C buffered

-40 to +125°C Storage

Sealing IP65/IP67 depending on connector / cable option

350Bar

**Hydraulic Pressure** 

**EMC Performance** EN 61000-6-2, EN 61000-6-3

IEC 68-2-6: 10g IEC 68-2-29: 40 g Vibration Shock **MTBF** 350,000 hrs 40°C Gf

**Drawing List** 

P100-11 Sensor Outline

P100-12 Typical Target Installation details P100-15 Mounting Thread details Optional Target Tube Flange details TG24-11

Drawings, in AutoCAD® dwg or dxf format, available on request.

Do you need a position sensor made to order to suit a particular installation requirement or specification? We'll be happy to modify any of our designs to suit your needs - please contact us with your requirements.





# LIPS® P100 CYLINDER – LINEAR POSITION SENSOR

## High-resolution position feedback for hydraulic and pneumatic cylinders

# How Positek's PIPS® technology eliminates wear for longer life

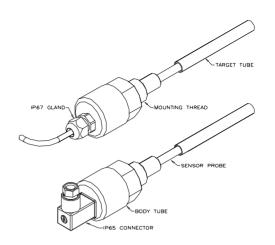
Positek's PIPS® technology (Positek Inductive Position Sensor) is a major advance in displacement sensor design. PIPS®-based displacement transducers have the simplicity of a potentiometer with the life of an LVDT/RVDT.

PIPS<sup>®</sup> technology combines the best in fundamental inductive principles with advanced micro-electronic integrated circuit technology. A PIPS<sup>®</sup> sensor, based on simple inductive coils using Positek's ASIC control technology, directly measures absolute position giving a DC analogue output signal. Because there is no contact between moving electrical components, reliability is high and wear is eliminated for an exceptionally long life.

PIPS<sup>®</sup> overcomes the drawbacks of LVDT technology – bulky coils, poor length-to-stroke ratio and the need for special magnetic materials. It requires no separate signal conditioning.

Our LIPS® range are linear sensors, while RIPS® are rotary units and TIPS® are for detecting tilt position. Ask us for a full technical explanation of PIPS® technology.

We also offer a range of ATEX-qualified intrinsicallysafe sensors.



#### TABLE OF OPTIONS

MEASUREMENT RANGE: Factory-set to any length from 20 to

600 mm in increments of 1mm.

#### **ELECTRICAL INTERFACE OPTIONS**

OUTPUT SIGNAL	SUPPLY INPUT	OUTPUT LOAD
Standard: 0.5-4.5V dc ratiometric Buffered:	$+5V$ dc nom. $\pm$ 0.5V.	5k $\Omega$ min.
0.5-4.5V dc	+24V dc nom. + 9-28V.	5kΩ min.
±5V dc	±15V dc nom. ± 9-28V.	5kΩ min.
0.5-9.5V dc	+24V dc nom. + 13-28V.	5kΩ min.
±10V dc	±15 V dc nom. ± 13.5-28V.	5kΩ min.
Supply Current	10mA typical, 20mA maximum.	
4-20mA (2 wire)	+24 V dc nom. + 18-28V.	300Ω @ 24V.
(3 wire sink)	+24 V dc nom. + 13-28V.	950Ω @ 24V.
(3 wire source)	+24 V dc nom. + 13-28V.	$300\Omega$ max.

Option for output 'zero' and 'span' adjustment available.

#### CONNECTOR/CABLE OPTIONS

Connector - Hirschmann GD series IP65
Cable with M12 gland or short gland IP67
Cable length >50cm - please specify length in cm

#### MOUNTING THREAD OPTIONS

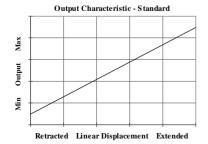
M18, M20,  $\frac{3}{4}$  UNF 30mm hex AF, Ø30mm seal face. Supplied with O-ring seal.

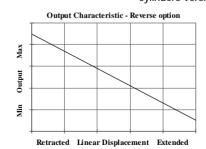
### TARGET TUBE OPTIONS

Stainless Steel (316) ID 7.7mm, OD 9.45mm Aluminium (6063) ID 7.1mm, OD 9.53mm

#### FLANGE OPTIONS

Penny & Giles HLP100, Temposonics (M4 fixing) and Parker Hannifin cylinders versions available.







For further information please contact:
www.positek.com sales@positek.com
Tel: +44(0)1242 820027 fax: +44(0)1242 820615
Positek Ltd, Andoversford Industrial Estate, Cheltenham GL54 4LB U.K.